Age at First Measles-Mumps-Rubella Vaccination in Children with Autism and School-Matched Control Subjects

Frank DeStefano, MD, MPH

Presented to the Institute of Medicine National Academy of Sciences Immunization Safety Review Committee February 9th, 2004

CDC Collaborators

National Immunization Program
 William Thompson, PhD

 National Center on Birth Defects and Developmental Disabilities
 Tanya Karapurkar, MPH
 Marshalyn Yeargin-Allsopp, MD
 Coleen Boyle, PhD

Background

- Two observations which may suggest a potential association between MMR vaccination and autism
 - Timing of initial recognition of autism symptoms occurs about the same time as recommended age for first MMR vaccination

2. Wakefield et al., (1998) Case Series

Background Institute of Medicine Review (2001)

- IOM rejected causal relationship at the population level between MMR vaccination and Autism Spectrum Disorder (ASD)
 - Consistent body of evidence suggesting no association
 - Biologic models which were fragmentary
 - No well defined animal models
 - Wakefield case series was uninformative regarding causality
- IOM strongly encouraged additional studies to examine possible associations between MMR vaccination and ASD subgroups

Study Objectives

Primary Objective

Evaluate association between ASD and age of receipt of 1st MMR vaccine

Study Objectives

Secondary Objective

- Compare MMR vaccination histories among ASD subgroups and matched controls
 - Developed in response to IOM (2001) report
 - Data collection in schools was near completion for this study by the time the report was published

Methods - Study Population

Metropolitan Atlanta Developmental Disabilities Surveillance Program (MADDSP)

Population based surveillance program started in 1991

 Population area included approximately 300,000 children aged 3-10 years in the five county Metropolitan Atlanta area

Methods - Study Population

MADDSP Cont.

- Multiple source ascertainment of developmental disabilities
 - Mental retardation
 - Cerebral palsy
 - Hearing loss
 - Visual impairment

ASD was added to list of conditions in 1996

Methods Study Design

Case-Control Study Design

Cases: 624 children with ASD

Controls: 1,824 children without known DDs

Methods Selection of Cases

Cases: 624 children with ASD

- Children born between 1986 and 1993
- Identified through MADDSP with evaluations available up through 1996
- Abstraction of records by trained abstractors
- DSM-IV criteria used to classify children
- ASD classification determined by ASD experts
- Inclusion in study sample required one of following:
 - Valid MMR vaccination date from school immunization form
 - DTP vaccination by age 2 from school immunization form
 - Immunization exemption form

Methods Defining ASD Subgroups

Pre-Existing Conditions < 1 Year of Age
 Any known birth defect
 Other co-occurring developmental disabilities
 Major perinatal or postnatal insult that could have contributed to developmental delay
 CNS Infections
 Traumatic Brain Injuries

Methods Defining ASD Subgroups Developmental Delay < 1 Year of Age Lack of speech at appropriate ages Cooing Babbling

Socially unresponsive in 1st year of life
 Lack of appropriate eye contact
 Unresponsive to parents' voices
 Unwilling to cuddle

Methods Defining ASD Subgroups

- Regression and/or Plateau
 - Children with an indication of loss of age appropriate developmental skills (regression)
 - Children with appropriate skills that failed to progress (plateau)

Methods Summary of ASD Subgroups

Clinical Characteristics	Ν	Percent
Mental Retardation (MADDSP case def)	378	61%
Pre-existing conditions	235	38%
Regression and/or Plateau	80	13%

• ASD subgroups were not mutually exclusive

• Mental Retardation defined as IQ < 70

Methods Selection of Matched Controls

- Controls: 1,824 children without known DD
 - Controls selected at 3:1 ratio
 - Controls selected from regular education programs
 - Matched based on age, sex, and school of attendance at the time of abstraction *
 - Inclusion in study sample required one of following:
 Valid MMR vaccination date from school immunization form
 DTP vaccination by age 2 from school immunization form
 - Immunization exemption form

* Case children in special education schools were matched to controls from public school associated with case child's home address

Methods

GA State Birth Certificate Sample

- Matched cases and controls to GA State Birth Certificates to assess effects of potential confounders
 - Maternal Age
 - Maternal Education
 - Child Birth Weight
 - Multiplicity (Singleton versus other)
 - Parity (1st born versus other)

Methods Demographic Subgroups

Demographic Factors From Total Sample
 Age
 Gender

Data from Birth Certificates
 Race
 Birth Weight
 Maternal Age
 Maternal Education

Methods Specific Hypotheses

- Assessed whether variation in age at first MMR vaccination was different for cases and controls
- Also assessed 3 specific age cut-offs:
- 1) < 18 months evaluation of whether vaccination by the recommended age for MMR vaccination
- 2) < 24 months evaluation of whether vaccination by the typical time of first parental concern
- 3) < 36 months evaluation of whether vaccination prior to timeframe required by DSM-IV for symptom onset for autism

Methods Analytic Approach

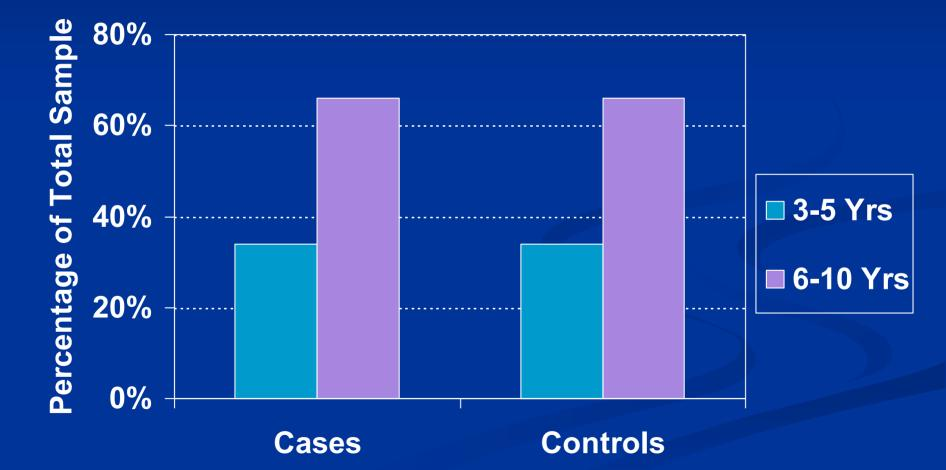
We used conditional logistic regression analysis stratified by matched case-control sets

Analyses with Total Sample
 Unadjusted analyses
 Subjects did not require a GA State birth certificate

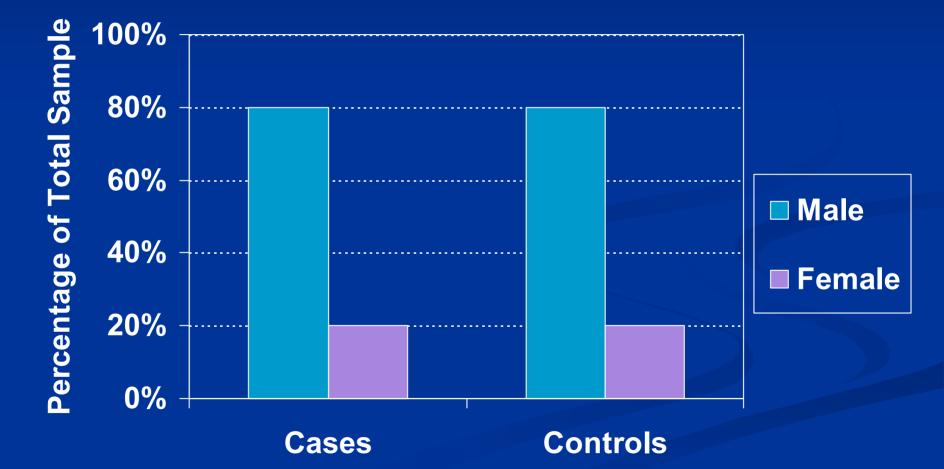
Analyses with GA State Birth Certificate Sample
 Unadjusted analyses (not reported in manuscript)
 Adjusted analyses for confounding with data available from the birth certificate

Descriptive Data

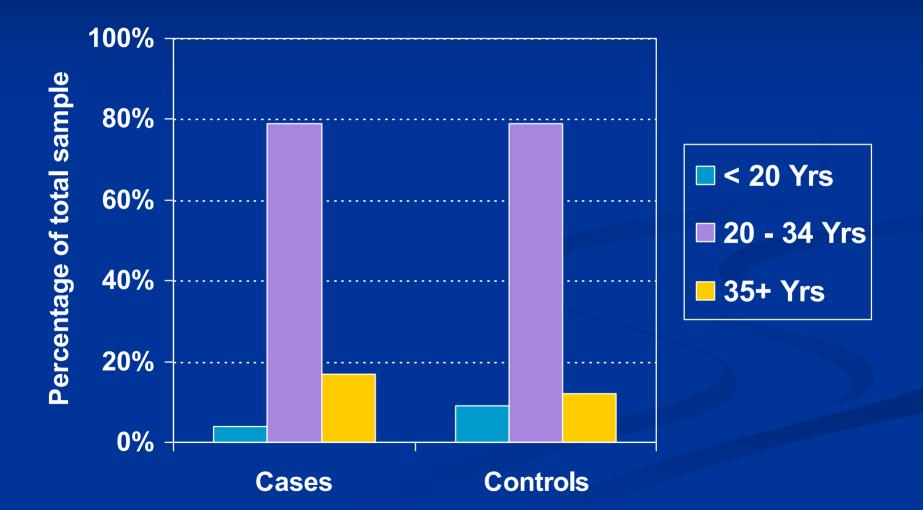
Descriptive Data Age Distribution of Cases and Controls



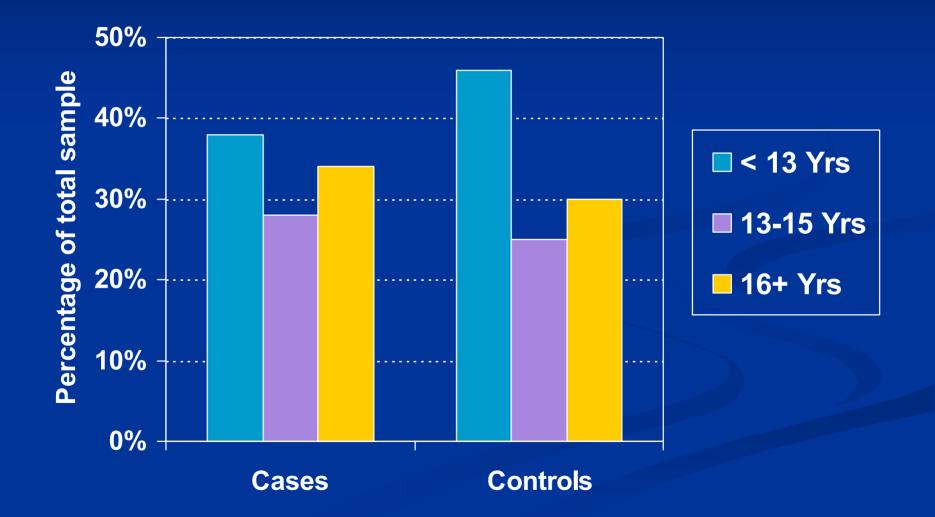
Descriptive Data Sex Distribution of Cases and Controls



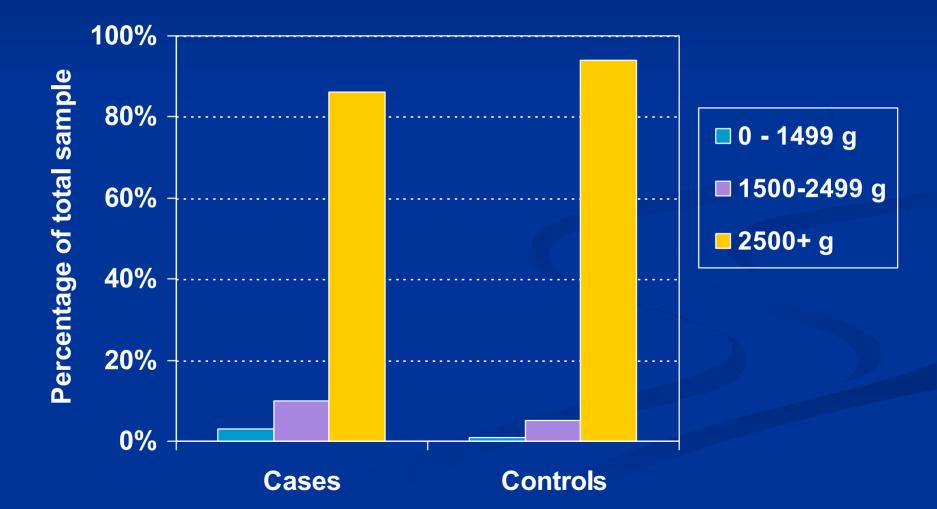
Descriptive Data Maternal Age from Birth Certificate



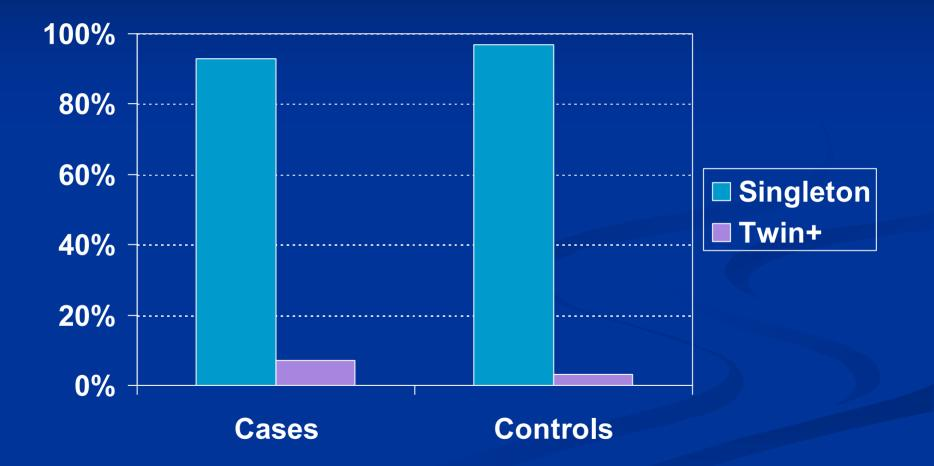
Descriptive Data Maternal Education from Birth Certificate



Descriptive Data Birth Weight from Birth Certificate

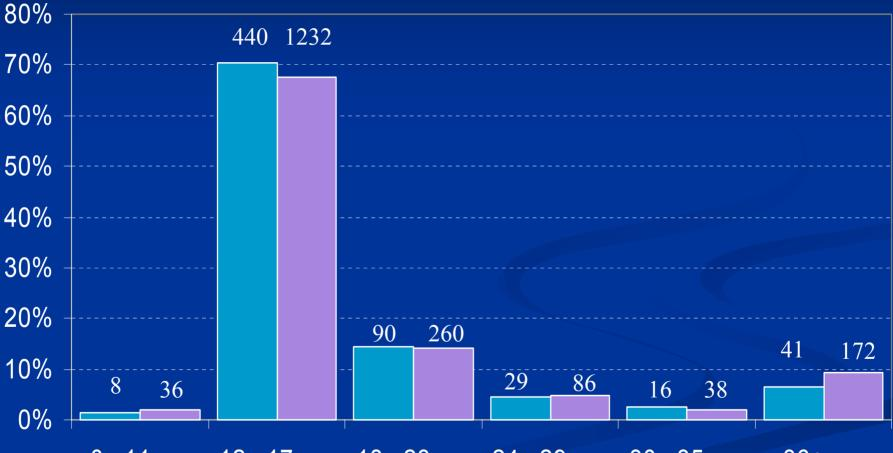


Descriptive Data Multiplicity from Birth Certificate



Results

Age at 1st MMR Vaccination For Total Sample



0 - 11 mo 12 - 17 mo 18 - 23 mo 24 - 29 mo 30 - 35 mo 36+ mo

■ %Cases ■ %Controls

Demographic Case Subgroup Analyses For Total Sample

Case Groups	Cases	< 18 Mos	< 24 Mos	< 36 Mos	
All Cases	624	1.12	1.21	1.49	
		(0.91-1.38)	(0.93-1.57)	(1.04-2.14)	
Boys	500	1.22	1.29	1.67	
		(0.97-1.54)	(0.96-1.73)	(1.10-2.53)	
Girls	124	0.83	0.96	1.06	
		(0.52-1.30)	(0.55-1.68)	(0.51-2.20)	
Aged 3-5 Yrs	214	1.08	1.66	2.34	
		(0.73-1.60)	(0.95-2.92)	(0.99-5.54)	
Aged 6-10 Yrs	410	1.14	1.10	1.33	
		(0.90-1.46)	(0.82-1.49)	(0.89-1.98)	

Demographic Case Subgroup Analyses For GA Birth Certificate Sample

Case Subgroup	Cases	< 18 Mos < 24 Mos		< 36 Mos	
All Cases	311	0.93	0.99	1.23	
		(0.66-1.30)	(0.63-1.55)	(0.64-2.36)	
Boys	243	0.94	1.01	1.64	
		(0.65-1.38)	(0.61-1.67)	(0.77-3.49)	
Girls	68	0.79	0.84	0.24	
		(0.33-1.86)	(0.26-2.77)	(0.04-1.47)	
Aged 3-5 Yrs	112	0.77	0.77 1.67 2		
		(0.39-1.50)	(0.60-4.67)	(0.51-13.5)	
Aged 6-10 Yrs	199	0.98	0.87	1.09	
		(0.65-1.47)	(0.51-1.46)	(0.52-2.30)	

Clinical Case Subgroup Analyses For Total Sample

Case Subgroup	Cases	< 18 Mos < 24 Mos		< 36 Mos	
No pre-exist	390	1.07	1.07 1.44		
		(0.83-1.39)	(0.82-1.59)	(0.96-2.37)	
Regression	80	1.37	1.30	1.45	
		(0.78-2.41)	(0.64-2.66)	(0.54-3.93)	
With MR	376	1.06 1.09		1.21	
		(0.82-1.38)	(0.79-1.51)	(0.79-1.84)	
Without MR	248	1.23	1.46	2.45	
		(0.87-1.73)	(0.93-2.30)	(1.20-5.00)	

Clinical Case Subgroup Analyses For Birth Certificate Sample

Case Subgroup	Cases	< 18 Mos < 24 Mos		< 36 Mos	
No pre-exist	187	1.05	1.02	1.82	
		(0.68-1.61)	(0.56-1.86)	(0.77-4.31)	
Regression	31	0.83 0.41		0.69	
		(0.23-3.09)	(0.07-2.29)	(0.14-3.30)	
With MR	179	1.13 0.96		0.82	
		(0.72-1.79)	(0.54-1.71)	(0.38-1.79)	
Without MR	132	0.68	1.02	3.55	
		(0.40-1.16)	(0.47-2.22)	(0.74-17.1)	

Other Demographic Subgroup Analyses For Birth Certificate Sample

Subgroup	Category	Cases	< 18 Mo	< 24 Mo	< 36 Mo
Race	White/Oth	218	0.87	0.77	0.89
	Black	137	0.83	0.98	1.68
Maternal Age	< 35 Yrs	295	0.90	0.91	1.23
	35+ Yrs	60	0.53	0.59	2.64
Maternal Ed	< 16 Yrs	235	0.94	0.94	1.18
	16+ Yrs	120	0.60	0.61	2.76
Birth Weight	< 2500 g	49	0.50	0.48	1.41
	≥ 2500 g	306	0.91	0.93	1.26

* No statistically significant associations for any subgroups in this table

Summary of Findings

The variation in age of 1st MMR vaccination between children with autism and matched controls was similar

No significant associations were found between vaccination at < 18 or < 24 months and risk for autism or for any autism subgroups including regression.

Summary of Findings

Cases were more likely than controls to be vaccinated before 36 months of age (93.4% vs. 90.6%).

Profile for Elevated and/or Significant ORs:

Children aged 3-5 years

Boys

- Children without MR
- Children of Older Mothers
- Children of Better Educated Mothers

Discussion

- Why 36 months and not 18 or 24 months?
 - In 1991, the Individuals with Disabilities Education Act (IDEA) mandated the provision of special education programs for children with autism beginning at 36 months
 - GA required MMR vaccination for school-based IDEA programs
 - In this sample, 98% of the ASD children aged 3-5 years were enrolled in preschool special education programs

Study Strengths

- Large population-based sample of children
- Clinical information reviewed by autism experts
- Most children received first MMR vaccination prior to publicity regarding possible association between MMR and autism
- Access to confounding variables from birth certificates
- Evaluation of ASD subgroups

Study Limitations

- Incomplete information available for determining age of onset for ASD
- Very small unexposed group
 - Most children received MMR vaccine by 36 months
 - Denmark Study had 20% of children unexposed
- MMR immunization records
 - Obtained from school records and could not be confirmed
 - Not available on all cases
- Confounders available for only birth certificate sample
- Study was not designed to assess ASD subgroups

Summary

- Similar patterns of age at 1st MMR vaccination among cases and controls
- Similar proportions of cases and controls vaccinated according to ACIP schedule (i.e., < 18 months)
- Similar proportions of cases and controls vaccinated by typical age of onset for autism (i.e. < 24 months)
- Children with autism were more likely to be vaccinated before 36 months of aged compared to matched controls

The End